

Standard Monitor Range

Hand Monitors

HM80

LMB48

LMB40



Geared Monitors

GMB48

GMB50

GMB75

GMB85

GMS45

FWM



Oscillating Monitors

OM80

OMB40



Portable Monitors

Bipod Foam Monitors Titan Bipod PGM1





Standard Monitor Range

Hand Monitors

HM80



Specification

Operating pressure: Max: 16 bar g, Min: 5 bar g

Test pressure: 24 bar g

Maximum flow: 4,500 litres/min

Inlet flange connection: 4" ANSI Class 150 RF

Outlet connections: 2", 21/2" BSP Male or flanged for LTC Cannons

Rotation: 360° continuous

Elevation (nominal): 75°-75° from

horizontal

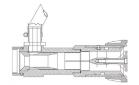
Approx. weight (without nozzle/cannon): 32 kg

Standard Nozzles

LTN Long Throw Nozzles with flow rates: 900 - 3300 lpm



Self Inducing Long Throw Nozzle with flow rate: 1900 lpm

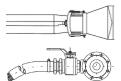


Standard Cannons

To be used with counterbalance only Long Throw Cannons with flow rates: 1800 - 3300 lpm



LTC/B Self-Inducing option



LMB48



Specification

Operating pressure: Max: 14 bar g, Min: 5 bar g

Test pressure: 34 bar g

Maximum flow: 4,800 litres/min

Inlet flange connection: 3" or 4" ANSI Class 150

C1033 130

Outlet connections: 2½" BSP Male Rotation: 360° continuous

Elevation (nominal): +90°-60° from

horizontal

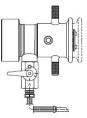
Approx. weight (without nozzle):

Standard Nozzles

FJ19-48 Fog Jet Nozzle with selectable flow rate: 1900 - 2900 - 3900 - 4800 lpm



FJS13-29 Self Inducing Fog Jet Nozzles with factory set flow: 1325 - 1900 - 2900 lpm FJS3800 Self Inducing Fog Jet Nozzle with flow rate: 3800lpm



LMB40



Specification

Operating pressure: Max: 16 bar g, Min: 5 bar g

Test pressure: 24 bar g

Maximum flow: 4,000 litres/min

Inlet flange connection: 4" ANSI Class 150

Outlet connections: 21/2" BSP Female

Rotation: 360° continuous

Elevation (nominal): +85°-50° from horizontal

Approx. weight (without nozzle/cannon): 57 kg

Standard Nozzles

FJ1300 - FJ4000 Fog Jet Nozzles with flow rates: 1300-4000lpm

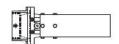


FJS1300 - FJS4000 Self Inducing Fog Jet Nozzles

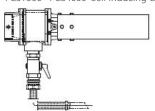


Standard Cannons

To be used with counterbalance only FC1300-FC4000 Foam Cannons with flow rates: 1300 - 4000 lpm



FCS1300 - FCS4000 Self Inducing Cannons





Geared Monitors

GMB48



Specification

Operating pressure: Max: 14 bar g, Min: 5 bar g

Test pressure: 34 bar g

Maximum flow: 4,800 litres/min Inlet flange connection: 3" or 4" ANSI Class 150

Outlet connections: 21/2" BSP Male

Rotation: 360° continuous Elevation (nominal): +85°-55° from

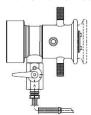
Approx. weight (without nozzle): 26 kg

Standard Nozzles

FJ19-48 Fog Jet Nozzle with selectable flow rate: 1900 - 2900 - 3800 - 4800 lpm



FJS13-29 Self Inducing Fog Jet Nozzles with factory set flow: 1325 - 1900 - 2900 lpm FJS3800 Self Inducing Fog Jet Nozzle with flow rate: 3800lpm



GMB50



Specification

Operating pressure: Max: 16 bar g, Min: 5 bar g

Test pressure: 24 bar g

Maximum flow: 5,000 litres/min Inlet flange connection: 4" ANSI Class

150 FF

Outlet connections: 150 x 150 square

Rotation: 360° continuous

Elevation (nominal): +85°-50° from

horizontal

Approx. weight (without nozzle/ cannon): 62 kg

Standard Nozzles

FJ1300 - FJ5000 Fog Jet Nozzles with flow rates: 1300-5000lpm

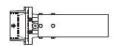


FJS1300 - FJS5000 Self Inducing Fog Jet Nozzles

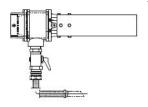


Standard Cannons

FC1300-FC5000 Foam Cannons with flow rates: 1300 - 5000 lpm



FCS1300 - FCS5000 Self Inducing Cannons



GMB75



Specification

Operating pressure: Max: 14 bar g, Min: 5 bar g

Test pressure: 34 bar g

Maximum flow: 7570 litres/min Inlet flange connection: 4" or 6" ANSI

Class 150

Outlet connections: 31/2" BSP Male

Rotation: 360° continuous

Elevation (nominal): +90°-45° from horizontal

Approx. weight (without nozzle/

cannon): 50 kg

Standard Nozzles

FJ7570 Fog Jet Nozzle with flow rate: 7570 lpm





Geared Monitors

GMB85



Specification

Operating pressure: Max: 16 bar g, Min: 5 bar g

Test pressure: 24 bar g

Maximum flow: 8500 litres/min Inlet flange connection: 6" ANSI

Class 150

Outlet connections: 150 x 150 square

Rotation: 360° continuous

Elevation (nominal): +85°-55° from

horizontal

Approx. weight (without nozzle): 76 kg

Standard Nozzles

FJ5000 - FJ8500 Fog Jet Nozzles with flow rates 5000 - 8500lpm



FJS4000 Self Inducing Nozzle



Standard Cannons

FCL5000 - FCL6500 Lightweight Foam Cannons with flow rates: 5000-6500lpm



FCLS5000 - FCLS8500 Self Inducing Lightweight Foam Cannons



GMS45 (Stainless Steel)



Specification

Operating pressure: Max: 12 bar g

Test pressure: 25 bar g

Maximum flow: 4,500 litres/min Inlet flange connection: 4" ANSI

Outlet connections: 4" BSP Male

Rotation: 360° continuous

Elevation (nominal): +90°-65° from

Class 150 FF

Approx. weight (without nozzle/ cannon): 62 kg

Standard Nozzles

H50 SS Fog Jet Nozzle with factory set flow rate: 3030 - 4750 lpm



HSI 50 SS Self Inducing Fog Jet Nozzle with factory set flow rate: 3030 - 4750 lpm



FOAM WATER MONITORS



Specification

Operating pressure: Max: 10 bar g,

Min: 5 bar g

Flow at 7 bar: FWM1300 - 1300 lpm

FWM1800 - 1800 lpm

FWM2700 - 2700 lpm FWM3600 - 3600 lpm

Rotation: 360° continuous

Elevation (nominal): +70°-20° from

horizontal

Inlet connection: 4" ANSI Class 150 RF

Foam Induction: Variable between

Approx. weight: FWM1300 - 91 kg

FWM1800 - 90 kg

FWM2700 - 90 kg

FWM3600 - 111 kg



Fixed Oscillating Monitors

OM80



Specification

Operating pressure: Max: 16 bar g, Min: 5 bar g

Test pressure: 24 bar g

Maximum flow: 4,500 litres/min Inlet flange connection: 4" ANSI Class 150

Outlet connections: 21/2" BSP Male Sweep angle:

Automatic: 45° to 120° in 15° intervals Manual: 360° continuous

Nominal elevation*: Max +75° above horizontal (+85° in upright mode)

Nominal depression*: Max -70° below horizontal. Limited to -5° over gearbox in low profile mode.

Limited to -45° or -20° over gearbox in upright mode

Nominal oscillating frequency: 8 cycles/min @ 7 bar g

Approx. weight (without nozzle/cannon): 77 kg


* Low profile to upright mode adjustable on site (see O&M maual)

Standard Nozzles

LTN Long Throw Nozzles with flow rates: 900 - 3300 lpm



Self Inducing Long Throw Nozzle with flow rate: 1900 lpm

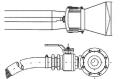


Standard Cannons

To be used with counterbalance only Long Throw Cannons with flow rates: 1800 - 3300 lpm



LTC/B Self-Inducing option



OMB40



Specification

Operating pressure: Max: 16 bar g, Min: 5 bar g

Test pressure: 24 bar g

Maximum flow: 4,000 litres/min Inlet flange connection: 4" ANSI Class 150 FF

Outlet connections: 2½" BSP Female Sweep angle:

Automatic: 30° to 120° in 15° intervals

Manual: 360° continuous

Nominal elevation:

Max +85° above horizontal

Nominal depression:

Max -45° below horizontal.

Nominal oscillating frequency: 5°/sec at 7 bar inlet pressure

Approx. weight (without nozzle/

cannon): 40 kg

Standard Nozzles

FJ1300 - FJ4000 Fog Jet Nozzles with flow rates: 1300-4000lpm

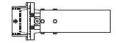


FJS1300 - FJS4000 Self Inducing Fog Jet Nozzles

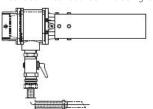


Standard Cannons

To be used with counterbalance only FC1300-FC4000 Foam Cannons with flow rates: 1300 - 4000 lpm



FCS1300 - FCS4000 Self Inducing Cannons





Portable Monitors

BIPOD FOAM MONITORS



Specification

Operating pressure: Max: 12 bar g,

Min: 5 bar g

Flow at 7 bar: FC18B - 1800 lpm

FC27B - 2700 lpm

Inlet connection:

4 x 21/2" Instantaneous Male

Foam Induction:

Variable between 1% - 7%

Foam Expansion Ratio: Typically 6:1

Approx. weight: FC18B - 40 kg

FC27B - 42 kg

TITAN BIPOD



Specification

Operating pressure: Max: 12 bar g,

Min: 5 bar g

Flow at 7 bar: 3700 lpm

Inlet connection: 2 x 4" Storz

Foam Induction: Fixed at 3% or 6% Foam Expansion Ratio: Typically 5:1

Approx. weight: 41 kg

PGM1



Specification

Operating pressure: Max: 10 bar g,

Min: 4 bar q

Test pressure: 15 bar g

Maximum flow at 7 bar: 1800 lpm when used with N1800 nozzle

Inlet connection:

2 x 2½" Instantaneous Male

Approx. weight (without nozzle): 7 kg

The PGM1 is intended for use in the medium output range, typically up to 400 gpm (1800 lpm) but higher outputs can be tolerated by using the anchor spike which is also recommended for use on smooth surfaces to assist in resisting jet reaction forces

Standard Nozzles

N Range Jet Spray Nozzle with flow rates: 900 or 1800 lpm



INTERNATIONAL SALES Angus Fire Ltd

Angus House, Haddenham Business Park, Pegasus Way, Haddenham, Aylesbury, HP17 8LB, UK Tel: +44 (0)1844 293600 • Fax: +44 (0)1844 293664

UK SALES Angus Fire Ltd

Station Road, Bentham, Lancaster, LA2 7NA, UK Tel: +44 (0)1524 264000 • Fax: +44 (0)1524 264180

Angus Fire operates a continuous programme of product development. The right is therefore reserved to modify any specification without prior notice and Angus Fire should be contacted to ensure that the current issues of all technical data sheets are used.